


e-ISSN: 2146 - 9067

International Journal of Automotive Engineering and Technologies

journal homepage: http:// http://dergipark.gov.tr/ijaet



Original Research Article

A Comparative study of engine performance and exhaust emissions of biodiesel and its blends produced from waste cooking oil and neutralized waste cooking oil



Ali Koray Özgün¹, Tanzer Eryılmaz^{2*}

¹Ankara University, Vocational School of Health Services, Department of Orthopedic Prosthesis and Orthosis, Ankara/TURKEY

²Bozok University, Faculty of Engineering and Architecture, Department of Biosystems Engineering, Yozgat/TURKEY

ARTICLE INFO	ABSTRACT
* Corresponding author tanzer.eryilmaz@bozok.edu.tr	In this present study, the neutralization process was applied in waste cooking oil (WCO), and neutralized waste cooking oil (NWCO) was derived and the
Received: April 01, 2018 Accepted: July 12, 2018	physical properties of WCO and NWCO were designated. Waste cooking oil biodiesel (WCOB) and neutralized waste cooking oil biodiesel (NWCOB)
Published by Editorial Board Members of IJAET	were produced from these oils by using the transesterification method. The acquired biodiesels were blended with Euro Diesel (ED) volumetrically in the rates of 20% and 2% and fuels in the forms of B20 (20%WCOB+80% ED), B2 (2%WCOB+98% ED), B20N (20% NWCOB+80% ED) and B2 _N (2%
© This article is distributed by Turk Journal Park System under the CC 4.0 terms and conditions.	NWCOB+98% ED) were derived and the properties of all of these fuels were designated. The derived fuels were tested in a single cylinder diesel engine and compared with ED and them torques, powers, specific fuel consumptions, CO, CO ₂ , HC, NO and smoke intensities were investigated. In conclusion, by comparing the engine performance of NWCOB and WCOB, it was found that the maximum torque, maximum power and minimum specific fuel consumption values increased in the rates of 1.81, 2.64 and 6.47%, respectively. By comparing their exhaust emissions, it was found that the biodiesel fuels were more environmental friendly in comparison to the diesel fuels and their CO, HC and smoke intensity were lower, and their NO and CO ₂ emissions were somewhat higher. When the neutralization process was applied to WCO, its emission values improved and this illustrated that NWCOB was more environmental friendly in comparison to WCOB. Keywords: Biodiesel, Waste cooking oil, Transesterification, Neutralization, Fuel properties.

1. Introduction

Energy consumption researches gradually in the world due to increased population and unlimited human needs. Climbing energy prices impact substantially the industry, agriculture, service sectors and at the same time end-consumers situated at the final link of the chain. Especially climbing oil prices pressurize countries and the countries which do not want to experience energy problems attempt to minimize their oil dependency [1]. Since fossil-based resources diminish gradually and due to their effects on the environment, alternative energy sources are at the agenda. One of these energy sources is biodiesel which can be used in internal combustion engines as an alternative to diesel fuels [2, 3].

Biodiesel resembles diesel fuels in terms of its physical and chemical properties. Biodiesel is used in diesel engines in its pure form and it can also be used as blended with diesel fuels. Pure biodiesel and biodiesel-diesel fuel blends can be used in engines without a need for modification or by making small modifications. Pure biodiesel is called B100 and a blend of 20% biodiesel and 80% diesel fuel is called B20 [4]. Diesel engines are used extensively in agriculture and industry. These engines are preferred owing to their low specific fuel consumption and low exhaust emissions. Researchers conduct studies that could affect the characteristics of alternative fuels that can be used in diesel engines and engine performance. Moreover, Euro lowers the exhaust emission standards gradually and this stimulates day by day the interest on biofuels that can be used in diesel engines without making detailed modifications [5, 6].

Biodiesel has lower CO, HC and PM emissions in comparison to the diesel fuel and is a nontoxic fuel produced from vegetable oils and animal fats and can be disintegrated in the nature biologically. Biodiesel does not consist of sulphur and therefore it is more environmental friendly. Sulphur combines with the moisture in the air and leads to acid rain. Moreover, pour and freezing points of biodiesels are significant for the engines to operate at low temperatures. Biodiesel fuel has a higher pour point and cloud point in comparison to diesel fuel. Therefore, problems are experienced during biodiesel fuel use in cold weather conditions. Furthermore, the viscosity and density values of biodiesel fuel are higher than those of diesel fuel. High viscosity and density values lead to problems in the engine fuel injection system. The advantages of biodiesel fuel are its specific fuel consumption, power and torque values similar to diesel fuel [7, 8].

Produced biodiesel from waste cooking oil in their study and tested it in a diesel engine vehicle at TOFAŞ automotive plant and reported that biodiesel usage caused 2.03% brake power fading and 3.35% reduction in torque in comparison to diesel fuel. They reported that there were reductions in CO, unburned HC and PM emissions in comparison to diesel fuel in the rates of 8.59, 30.66 and 63.33%, respectively, and CO₂ emission increased 2.62% and NO_x emissions increased 5.03% as uncovered by the emission tests. They reported that biodiesel consumed 2.43% more fuel in comparison to diesel fuel [9].

Performed full load tests on the fuel produced and derived from corn oil in a single cylinder diesel engine at 1800 1/min to 3200 1/min. They measured engine performance and emission values and compared them with those of the diesel fuel. They found 7.5% reduction in engine torque, 5.7% reduction in power and 9.24% reduction in specific fuel consumption. By using corn oil biodiesel, they found 51.4% reduction in CO emission and 64% reduction in light absorption coefficients and 25.31% increase in NO_x emission. There was no SO_x emission found [10].

Produced biodiesel from WCO in their study and prepared blends by using diesel fuel in the rates of 25, 50 and 80% volumetrically and tested them in a diesel engine. They reported that their engine torque and effective engine power were somewhat lower than those of diesel fuel and their fuel consumptions were higher. They found in the emission tests that the NO_x and O₂ values of the methyl ester blends were higher than those of diesel fuel, and the HC, CO₂ and CO emission values of the methyl ester blends were at lower levels [11].

Studied the environmental effects of biodiesel which is an alternative fuel technology improving agricultural development and reducing foreign dependency of a country. They reported that biodiesel could be produced from waste vegetable oils and animal fats as well and it wasan indispensable opportunity to benefit from waste oils generated in agricultural rural areas and tourism regions. They reported that the environmental risks were reduced by using waste vegetable oils and animal fats for biodiesel production, and an environmental friendly fuel could be derived with lower emission values in comparison to diesel fuel, and biodiesel has a strategic significance and improved the development of agriculture, reduced dependency of the countries to foreign resources and is more appropriate environmentally [12].

Produced biodiesel in their study by applying the neutralization process to WCO and with the transesterification method and blended the biodiesel with diesel fuel volumetrically in the rate of 10%. They tested B10 fuel and diesel fuel in a single cylinder, four-stroke diesel engine with direct injection at maximum torque cycle (2200 1/min) and at various engine loads (3.75, 7.5, 11.25, 15 and 18.75 Nm). They analyzed the cylinder pressure, heat release, ignition delay, combustion duration and CO, CO₂, NO_x and smoke emissions changes. By comparing B10 and diesel fuel, they saw that when the engine load increased, CO and smoke emission went down 28.21 and 11.77%, respectively [13]. In this study, biodiesels were produced from WCO and the oil that was produced after the

neutralization process was applied to this oil with the transesterification method. These biodiesels were blended with ED fuel volumetrically in the rates of 20% and 2%. B100, B100_N, B20, B20_N, B2 and B2_N and ED fuel that was used as a reference were tested in a single cylinder diesel engine and their torque, power, specific fuel consumption, CO, CO₂, HC, NO and smoke values were comparatively analyzed.

2. MATERIAL and METHODS 2.1. Materials

WCO used in this study were acquired from collected oils by a private company. In this study, ED was procured from a local petrol station. The technical properties of the engine are shown in Table 1.

Technical Properties							
Model and Type		Antor 3 LD 510					
Cylinder Number		1					
Cylinder Volume		510 cm^3					
Cylinder Bore		85 mm					
Stroke		90 mm					
Compression Ratio		17.5:1					
Engine Speed		3000 1/min					
Engine Power		12 HP					
Maximum Torque		3.35 kW 1800 1/min					
Specific Fuel Consu	umption	190 g/HPh					
Cooling Type	-	Water Cooled					
Table 2. The Technical Properties of the Exhaust Emission Device							
Emissions	Range	Accuracy					
CO ₂ , %	0 - 18	0.01					
СО, %	0 - 10	0.001					
HC, ppm	0 – 9999	1					
NO, ppm	0 - 5000	1					
Smoke, %	0 - 100	0.1					

hydraulic А Net Fren NF150 brand dynamometer was used in the engine tests for performance. exhibiting engine The dynamometer cycle measurement range was 0-6500 1/min and the torque measurement range was 0-450 Nm. The values during the engine loading were read by using a CAS brand SBA 200L model load cell which could make measurements at the range of 0-200 kg with 1 g of precision. The fuel consumption was read with a 2.5 L capacity fuel tank by CAS brand

BCL-1L model by a Load Cell with a 0-3 kg measurement capacity with a precision of 0.01 g. Bosch brand BEA 350 model emission measurement device was used for exhibiting exhaust emission measurements, and Bosch brand RTM 430 model smoke measurement kit was used for smoke emission measurements. The technical properties of the exhaust emission measurement device are shown in Table 2.

Methanol that was used in the study for deriving biodiesel from WCO and NWCO was Merck

brand. Merck brand sodium hydroxide (NaOH) was used as a catalyst with a purity value of greater than 97% for biodiesel production. Koray Chemical brand phosphoric acid (H₃PO₄) with a purity value of greater than 85% was used in the neutralization process. Grade F 160

bleaching earth manufactured by Mohen Company was used in the process of precipitation of undesired particles within oils. The devices shown in Table 3 were used for measuring the physical and chemical properties of fuels.

Table 3. The Technical Properties of the Devices Used in the Tests							
Device	Model	Range	Accuracy				
Kem Kyoto	DA-645	0.000000-3.00000 g/cm ³	±0.00005 g/cm ³				
Polyscience	7306A12E	5-150°C	$\pm 0.05^{\circ}C$				
Rapid Tester	RT-1	-30-300°C	1°C				
Kem Kyoto Electronics	MKC-520	0.001 - 100 mg	0.001 mg				
IKA	C200	0 – 4000 Joule	1 J				
IKA	T25	24000 1/min	50 1/min				
Denver Instrument	TP-214	210 g	0.1 mg				
IKA	C-MAG HS7	100-1500 d/d	100 1/min				
Elektro-mag	M6040P	0-300°C	1°C				
HiTRAX RUN	-	0-40 min	0.01 s				
Hanna Checktemp		(-50) - 150°C	0.1°C				

Table 3	The	Technical	Pron	erties	of the	Devices	Used i	n the '	Tests
	INC	recimical	riop	erties	or the	Devices	Useu I	n uie	1 6515

2.2. Methods

WCO was refined from substances such as waste cooking particles by physical refining. WCO was heated to 100° C in a magnetic mixer with a temperature controlled heater and kept at this temperature for 2 h and the excess water generated during use was removed.

These oils were kept until their temperature dropped to 85°C after the process of water removal from WCO. The mixer was operated by maintaining this temperature as constant and phosphoric acid was added at the rate of 0.2% of the total oil for the neutralization process and blended for 10 min. As the mixing process continued, 1/3 rate of NaOH/distilled water mix at the rate of 5% of oils was sent to WCO and blended for 5 more min. Subsequently, the mixer was turned off and let stand for 3 h for the precipitation of phosphorous compounds and these compounds were removed from the oil. WCO was reheated to 85°C and 20% of oil at the same temperature was washed with water. It was let stand for 3 h for waste water to settle and then waste water was removed. The drying process was performed at 100°C for 2 h to remove excess water in WCO. It was let until the temperature of WCO dropped to 85°C and the mixer was operated and bleaching earth was added at the rate of 2% of oil and it was blended for 45 min. Subsequently, the mixer was turned off and it was let for 3 h for bleaching earth to precipitate and the precipitated bleaching earth

was removed. After the neutralization process, WCO was filtered [13, 14, 15].

In order to produce biodiesel from WCO and NWCO, methanol as much as 25% of oil and 3.5 g of NaOH for each liter of oil was dissolved in a magnetic mixer and methoxide was derived. This methoxide was added to the oil blended at 55° C. The revolution of the mixer was adjusted to 1000 1/min during the mixing process and the blend was blended for 60 min and then the mixer and heater were stopped. The blend was let for 180 min for the glycerol remaining in the biodiesel to precipitate and the glycerol was removed. Crude biodiesel was heated to 75°C and methanol was removed. It was let for 15 h for the glycerol to precipitate and at the end of 15 h, the glycerol was removed. Meanwhile pH value of the biodiesel was measured and it was washed until it became neutralized with distilled water because the reaction was basic. The purpose of washing was to remove alcohol that remained in the biodiesel and did not react, the remaining fatty acids, Na+ and K+ ions, catalyzers and glycerol that was possible to remain during elution. The washing process was performed as the biodiesel temperature was 50°C and the distilled water's temperature was 50°C. It was let for 12 h for the water to settle and then the settled water was removed by using a separation funnel. This biodiesel was taken to a magnetic mixer with a heater and heated to 120° C above the water boiling point. The biodiesel was dried at 120°C for 2 h. This way,

biodiesels were produced from WCO and NWCO.

2.3. Preparation of B2, B20 and B2_N, B20_NFuel Blends

WCOB, NWCOB and ED were blended volumetrically in the rates of 2% and 20%. During the blending process, first 98% and 80% ED were placed and then 2% and 20% biodiesels were added on top sufficient to derive the blend. The blending process was first performed by using a laboratory type IKA ULTRA-TURRAX brand T25 model mixer at 1500 1/min for 7.5 min and then by using a Velp Scientifica brand DLS F20100155 model homogenizer at 24000 1/min for 7.5 min in other words for a total of 15 min and the blend was homogenized. Hence, B2, B20 and B2_N, B20_N fuel blends were derived [16]. The fuel analyses results are shown in Table 4.

Table 4. The Analyses Results of Waste Cooking Oil, Neutralized Waste Cooking Oil, B100, B100_N, B20, B20_N, B2, B2_Nand ED Fuels

Property	Density $15^{\circ}C$	Kinematic viscosity 40°C (mm ² /s)	Flash point	Water content	Calorific value (MJ/kg)
	(g/cm^3)	(11111-78)	(°C)	(mg/kg)	(wij/kg)
ED	819.47	2.624	59	24.773	47.445
WCO	921.74	32.760	231	579.78	39.813
WCOB	886.30	4.906	174	577.60	40.740
B20	829.73	2.973	66	238.45	45.888
B2	820.23	2.689	60	41.055	46.887
NWCO	922.55	32.877	32.877 225 562.69		39.923
NWCOB	887.84	5.201	167	735.85	40.946
$B20_N$	832.57	3.027	65	188.51	46.202
$B2_N$	821.18	2.779	60	51.207	47.152

2.4. Engine Performance Tests

These tests were performed to study the effects of the produced WCOB, NWCOB, B2, B20, $B2_N$ and $B20_N$ fuels on engine performance and their environmental effects. The tests were performed by using an engine test apparatus set up in Aksaray University, Technical Sciences Vocational High School, Automotive Program, Automotive Laboratory.

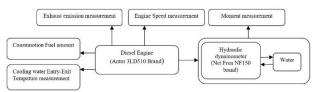


Figure 1. The Scheme of the Test Apparatus Used for the Engine Tests

The engine tests were performed in accord with the TS 1231. In this test method, engines selected from the serial production are tested along with their auxiliary parts (water pump, ventilating fan, generator, suction and exhaust equipment). The measurements are made under 99 kPa dry air pressure, at 25°C and 60% relative air humidity [13-14]. The test apparatus consisted of a hydraulic dynamometer, engine, exhaust emission device and the units feeding and controlling them. The test connection scheme is shown in Figure 1.

Before the engine was operated by using B2, B20, B100 and B2_N, B20_N, B100_N fuels, it was loaded for both checking the connection setup and test apparatus and also for the engine to start the regime, and it was operated by using ED for 10-12 min. ED was tested as a reference fuel, the engine was loaded and the values were received. Subsequently, B2, B20, B100 and B2_N, B20_N, B100_N fuels were tested.

Before each test, the engine was operated, loaded and entered into regime. The engine was loaded by using a hydraulic dynamometer as the engine was in full gas position. The measurements were made after the engine reached the operation temperature during the tests. The engine was loaded when the engine was in full gas position and the engine speed was reduced in hundreds. The speed was adjusted after the engine was loaded and it was read on the indicator at each round and recorded. During the experimental studies, the parameter of λ (lambda) was kept constant at 1. The fuel consumption and exhaust emission values were measured by using a fuel meter working based

on the principle of the same round and load. The atmospheric conditions were determined during the tests. The fuel entry temperatures were measured as 20°C and the environmental temperature was measured as 25°C and the engine cooling water exit temperature was kept constant at 70°C (\pm 5). The exhaust gas was released to the outer environment. The exhaust emission measurements were made at full load and each round. For uncovering the fuel properties, the power, torque, specific fuel consumption values were analyzed as a function of the engine speed when the engine was at full gas position.

3. RESULTS AND DISCUSSION 3.1. The Properties of the Fuels Used in the Tests

Comparing WCOB and NWCOB properties with EN 14214, B20, B2, B20_N and B2_N fuel blend properties and diesel fuel properties in accord to the EN 590; it was found that the water content of WCOB and B20 fuels did not comply with the kinematic viscosity and water content standards of the NWCOB. The properties of the other fuel blends other than B20 were within the limit values.

3.2. The Engine Performance Test Results

The engine tests were performed by using ED, WCOB, NWCOB and fuel blends and the changes in the engine torque, one of the engine properties, depending on the engine speed are shown in Figure 2. As a result of the engine tests, the speed values at full load and at each round range of WCOB (3100 and 3200 1/min respectively, with 23.347 and 35.116% reduction) and all of the speed values of B2 and B20 fuel blends were lower than those of ED fuel. The other speed values of the NWCOB (at 3100 and 3200 1/min, there was reduction of respectively 18.261 and 29.159%) and all speed values of B2_N and B20_N fuel blends were lower than those of ED fuel. Maximum engine torque was achieved at 1400 1/min when ED, B100_N, B20, B20_N, B2 and B2_N fuels were used at the same speed and maximum engine torque was achieved at 1100 1/min when B100 fuel was used as 33.136, 32.603, 32.637, 32.829, 32.700, 33.029 and 32.005 Nm, respectively.

The engine tests were performed by using ED, B100, $B100_N$, B20, $B20_N$, B2 and $B2_N$ fuels and

the changes of the engine power, one of the engine properties, depending on the engine speed are shown in Figure 3. As a result of the engine tests, the other speed values of the fuel derived from WCOB at full load and at each round (3100 and 3200 1/min, there were reductions of 23.346 and 35.318%, respectively) and the other speed values and the values of B2 and B20 were lower than those of ED. The other speed values of the fuel derived from the NWCOB (at 3100 and 3200 1/min, 18.260 and 29.159%, respectively) and the values of B2_N and B20_N fuels were lower than those of ED.

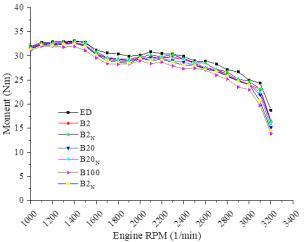


Figure 2. Change of the Torque Values of ED, Biodiesel and Fuel Blends Depending on the Engine Speed

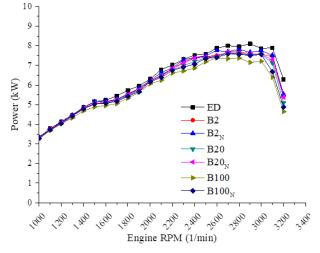


Figure 3. The Power Change Depending on the Engine Speed when Biodiesel, ED and Fuel Blends were Used The changes of specific fuel consumption, one of the engine properties, depending on the engine speed are shown in Figure 4. There was 47.11% increase in specific fuel consumption when WCOB fuel was used at maximum power (2900 1/min) in comparison to ED, and there was 52.05% increase when NWCOB fuel was used in comparison to ED. As a result of the tests

performed by using ED, B100, B100_N, B20, B20_N, B2 and B2_N fuels, the minimum specific fuel consumption values were respectively, 183.35 g/kWh at 1000 1/min, 296.61 g/kWh at 2200 1/min, 317.15 g/kWh at 2300 1/min, 228.16 g/kWh at 1000 1/min, 276.43 g/kWh at 2400 1/min, 190.29 g/kWh at 1000 1/min and 207.04 g/kWh at 1000 1/min.

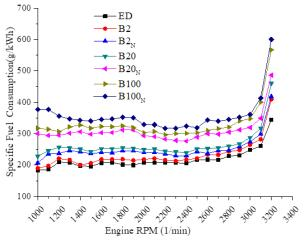


Figure 4. Specific Fuel Consumption Value Change Depending on the Engine Speed When ED, Biodiesel and Fuel Blends were Used

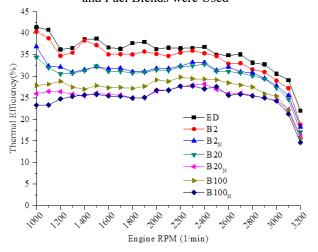


Figure 5. Thermal Efficiency Value Changes Depending on the Engine Speed of ED, Biodiesel and Fuel Blends

The efficiency of all fuels and fuel blends were lower than that of ED at each engine speed. Quite close values were received when B2 fuel was used (Figure 5). As a result of the tests performed by using ED, B2, B2_N and B20 fuels, the highest thermal efficiency at 1000 1/min were respectively 41.37, 40.35, 36.88 and 34.39%; and the highest thermal efficiency at 2400 1/min was 28.19% when B20_N fuel was used; and it was 29.79% at 2200 1/min for B100 fuel and it was 27.72% at 2300 1/min for B100_N fuel.

4.3. Exhaust Emissions

Exhaust gas temperature is a significant indicator for emission used parameter assessment. Maximum exhaust gas temperature values were obtained at the range of 2100 and 2300 1/min. The changes of exhaust gas temperature values depending on the engine speed of ED, biodiesels and fuel blends are shown in Figure 6. Biodiesel usage usually improves CO emissions and increases CO2 and NO_x emissions due to higher combustion temperature and extra oxygen content in the chemical composition [17].

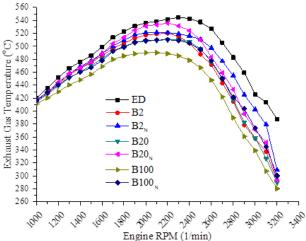


Figure 6. The Exhaust Gas Temperature Value Changes Depending of the Engine Speed of ED, Biodiesel and Fuel Blends

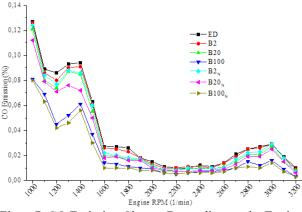


Figure7. CO Emission Change Depending on the Engine Speed

As a result of the performed tests, it was found that maximum CO emissions occurred at low engine speeds and CO emissions decreased depending on the engine speed rises (Figure 7). CO emissions occur mainly due to the inadequate oxygen amount in the combustion chamber. Maximum CO emissions of the fuels occurred at 1000 1/min and minimum CO emissions occurred at 2200 1/min. Maximum CO₂ progressed smoothly for all fuels as a result of the performed tests and it reached the maximum value at 1400 1/min of engine speed and it reached the minimum value at 2300 1/min (Figure 8). CO₂ emission is an indicator of full burning and occurs as a result of combustion of fuels with hydrocarbon and leads to global warming with the greenhouse effect.

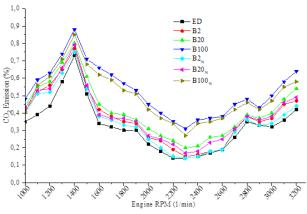
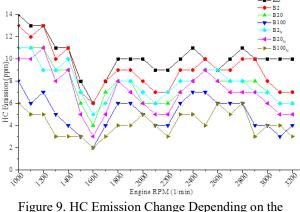


Figure 8.CO₂ Emission Change Depending on the Engine Speed

As a result of the performed tests, maximum HC emission occurred at low engine speeds and minimum HC emission occurred at 1600 1/min (Figure 9). Incomplete fuel combustion, decrease of combustion temperature and insufficient oxygen amounts lead to HC emission.



Engine Speed

As a result of the performed tests, maximum NO emissions occurred at 1400 1/min of engine speed (Figure 10). N and O atoms do not react under normal conditions and they react at high temperatures and lead to various nitrogen oxide compounds. These compounds are released to the atmosphere and cause acid rain. NO emission is a function of the in-cylinder gas temperature as well as the concentration of oxygen found in the fuel. Since biodiesel oxygen content is around 11-13%, NO emisson rate is expected to be higher compared to ED [18].

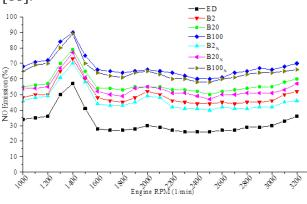


Figure 10.NO Emission Change Depending on the Engine Speed

As a result of the performed tests, maximum smoke intensity occurred at low speed values (Figure 11). Insufficient oxygen amounts during combustion leads to generation of solid carbon particles at the portion where there is excessive amount of fuel with hydrocarbons. Therefore, the amount of air taken in and the amount of oxygen contained in fuel are the most significant parameters affecting smoke intensity.

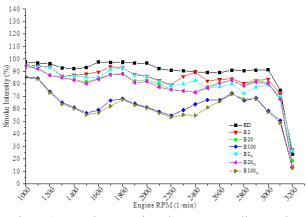


Figure 11. Smoke Intensity Change Depending on the Engine Speed

5. Conclusion

In conclusion, production of biodiesels by using oils that don't have nutritional value should drop biodiesel production costs substantially and contribute to the country's economy. Selection of biodiesel raw materials from among oils that are not consumed as food has the priority for sustainable biodiesel production. In this context, WCO is an appropriate raw material for Turkey. The engine power and torque values of the biodiesels and fuel blends derived from neutralize and non-neutralized WCOs were lower than those of ED. However, comparing their exhaust emissions, it was found that biodiesel fuels were more environmental friendly and their CO, HC and smoke intensity emission values were lower and their NO and CO_2 values were somewhat high.

Considering the thermal efficiency, the efficiency of ED was the highest, and when the neutralization process was applied in cooking oil, the efficiency was lower than that of the WCOB. When the neutralization process was applied in WCO, there was improvement only in exhaust emission values. This illustrated that NWCOB was more environmental friendly in comparison to WCOB.

In this study, WCO and NWCO were transformed to biodiesels and used successfully in a diesel engine with single cylinder either as in their pure form or as blends without a need for modification. WCOB and NWCOB and their blends with ED are quite appropriate for use in diesel engines in terms of their properties.

Acknowledgments

The authors would like to thank the Bozok University (Yozgat, Turkey) Coordinator of scientific research projects for their supports (2013FBE/T72).

6. References

1. Yaşar, B., Cost of biodiesel production in Turkey and problems. VII. National Clean Energy Symposium, UTES'2008, İstanbul, Turkey,197-204 (2008)

2. Behçet, R., Aydın, S. and Çakmak, A., Using as Fuel for a Single Cylinder Diesel Engine of Biodiesels Produced from Vegetable and Animal Waste Oils, Iğdır Univ. J. Inst. Sci. &Tech. 2(4): 55-62 (2012)

3. Savci, S., Eryilmaz, T., Yesilyurt, M.K., The effects of biodiesel on the environment. Journal of Selcuk University Natural and Applied Science, ICOEST Special IssuePart 2:635-646(2014).

4. Şahin,S., Investigation of The Effect of Linseed Oil Biodiesel And Diesel Fuel Mixtures on Engine Performance and Exhaust. The Graduate School of Natural and Applied Science of Selçuk University the Degree of Master of Science in Agricultural Machinery, Konya, Turkey, 63pp (2013)

5. Lapuerta M, Armas O, Rodríguez-

Fernández J., "Effects of biodiesel fuels on diesel engine emissions", Prog. Energy Combust. Sci, 34:198–223 (2008)

6. Çelikten, İ., Gürü, M., Improvement of Performance and Emission Criterias of Petro diesel and Rapeseed Oil Biodiesel with Manganese Based Additive, Journal of the Faculty of Engineering and Architecture of Gazi University, 26, 3, 643-648 (2011)

Yılmaz, E., Solmaz, H., Polat, S., Altın 7. M., Effect of The Three-Phase Diesel Emulsion Fuels on Engine Performance and Exhaust Journal Emissions, of the Faculty of Engineering and of Architecture Gazi University 28 (1), 127–134 (2013)

8. Chiaramonti, D., Prussi, M., Buffi, M., Tacconi, D., "Sustainable biokerosene: Process route sand industrial demonstration activities in aviation biofuels", Applied Energy, 136, 767– 774 (2014)

9. Ulusoy, Y., Tekin, Y., Çetinkaya, M., Karaosmanoğlu, F., The Engine Tests of Biodiesel from Used Frying Oil, Energy Sources, 26:927-932 (2004)

10. Keskin,A., Eksi, KA., The effect of using cornoil biodiesel on performance and emissions of diesel engine, C.B.U., Journal of Science s, 49 -55 (2006)

11. Behçet, R. Aydın, S. İlkılıç, C. Aydın, H. Çakmak, A. V., Investigation of the Effect on Engine Performance and Exhaust of Emission Waste Frying Oil Methyl Ester in a Diesel Engine, The sixth International Advanced Technologies Symposium, Fırat University in Elazığ, Turkey (2011)

12. Karadirek, E., Demircan, N., Yalçındağ, S., Biodiesel and Environment, Proceedings of the Energy Plants and Green Fuels Symposium, Izmir, Turkey :159-166 (2006)

13. Yılmaz, E., Aksoy, L., Aksoy, F., Şahin, F., Uyumaz, A., "Experimental Investigation of the Effects of Biodiesel from Neutralized Waste Cooking Oil on Combustion, Performance and Emission", Electronic Journal of Machine Technologies,13(4) 53-64 (2016)

14. Eryılmaz, T., Öğüt, H., Oğuz, H., Bacak, S., Investigation of The Performance and Emission Values of Non-Standard Fuels at Diesel Engines, Journal of Agricultural Machinery Science, 6(1), 45-53 (2010)

15. Eryilmaz, T., & Yesilyurt, M. K. (2015). Comparative analysis of fuel properties of biodiesels derived from sunflower oil, waste sunflower oil and neutralized waste sunflower oil. Fresenius Environmental Bulletin, 24(10), 3197-3204.

16. Eryılmaz, T., Öğüt, H. The Effect of the Different Mustard Oil Biodiesel Blending Ratios on Diesel Engines Performance. Energy Education Science and Technology Part A: Energy Science and Research 2011 Volume (Issue) 28(1): 169-180.

17. Chavan, S.B., Kumbhar, R.R., Kumar, A., and Sharma, Y.C. (2015). Study of Biodiesel Blends on Emission and Performance Characterization of a Variable Compression Ratio Engine. Energy & Fuels, vol. 29, no. 7, pp. 4393-4398. 10.1021/acs.energyfuels.5b00742

18. Lapuerta, M.; Hernandez, J.J.; Gimenez, F. Evaluation of exhaust gas recirculation as a technique for reducing diesel engine NOx emissions. Proc. Inst. Mech. Eng. Part D J. Automob. Eng. 2000, 214, 85–93.